

TL19

series



Product Segments

Ergo Motion

TiMOTION's TL19 series lifting columns are specifically designed for use in ergonomic desks and adjustable workstations. Using multiple TL series lifting columns with compatible TC series control boxes and TH / TDH series controls, work surfaces can be controlled quietly and smoothly with synchronous movement. All Ergo Motion TC series control boxes have a less than 0.1W standby power option that reduces power consumption. Our wide range of columns offers customers the solutions they require to satisfy their project requirements. The TL19 has a two stage telescopic outer tube that is designed for a narrow-bottom, wide-top square appearance.

General Features

Max. load 800N (push)
Max. speed at max. load 27mm/s
Max. speed at no load 47mm/s
Retracted length 645mm

Dimension of outer tube 110*110mm square

Stages 2-stage
Stroke 500mm
Output signals Hall sensors
Voltage 24V DC

Color Black, white, grey, or special colors

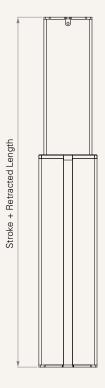
Inline column

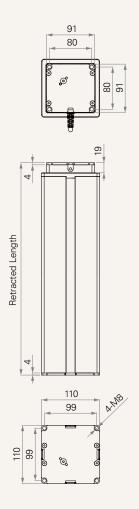
1

T**L19** Series

Drawing

Standard Dimensions (mm)





CODE	Load (N)	Self Locking Force (N)	Typical Current (A)		Typical Speed (mm/s)	
			No Load 32V DC	With Load 24V DC	No Load 32V DC	With Load 24V DC
Motor Spe	ed (5200RPM)					
E	800	800	2.5	5.5	47	27

Note

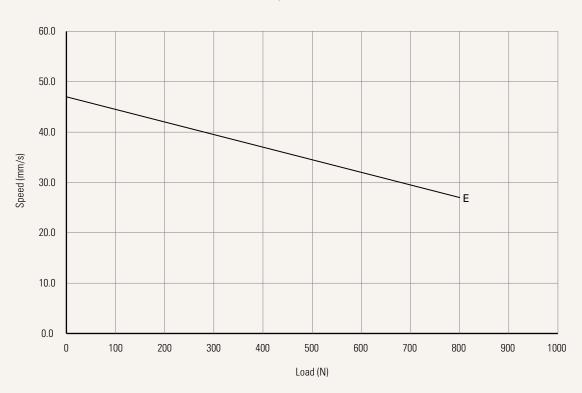
- 1 Above self lock performance needs working with Timotion control system.
- 2 Parameters above are from tested average, please refer to approval drawing for final value.



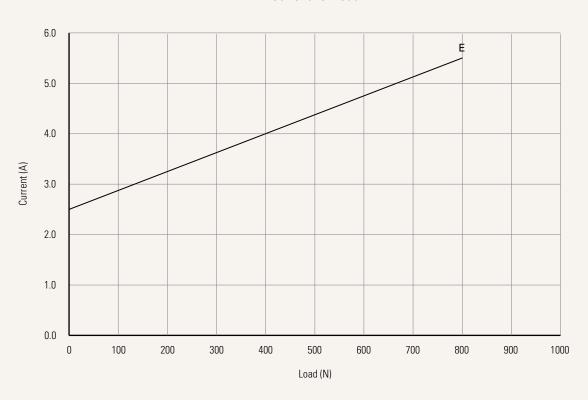
Performance Data (24V DC Motor)

Motor Speed (5200RPM)

Speed vs. Load



Current vs. Load



Note

1 The performance data in the curve charts shows theoretical value.



TL19 Ordering Key



TL19

		Version: 20220831-D
Voltage	2 = 24V DC	
Load and Speed	See page 2	
Stroke & Retracted Length (mm)	See page 5	
Color	1 = Black, RAL 9005, Black wiper 2 = Grey, RAL 9006, Black wiper	7 = White, RAL 9016, White wiper 8 = Special grey, RAL 9022, Grey wiper
	3 = White, RAL 9016, Black wiper 4 = Special grey, RAL 9022, Black wiper	B = Matte black, RAL 7021, Black wiper C = Graphite grey, RAL7024, Black wiper
	6 = Grey, RAL 9006, Grey wiper	D = Matte black, RAL 7021, Matte Black wiper
Output Signals	2 = Hall sensor*2	
Plug See page 5	E = Molex 8P, plug, standard	
Cable Length (mm)	1 = Straight, 350	

Note

¹ The TL is designed especially for push applications, not suitable for pull applications.

TL19 Ordering Key Appendix

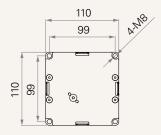


Stroke & Retracted Length (mm)

A. Stroke & Retracted Length (mm)					
Foot Assembly	Stroke & Retracted Length				
	Standard				
Standard	500 / 645				

Bottom Dimension

Standard



Connector

E = Molex 8P, plug, standard

